

ACCURACY

110 kPaA Range

-S5 Option: ± (0.05% of Full Scale) -10 to 50° C

Includes all effects of linearity, hysteresis, repeatability, temperature, and stability for one year.

Easily switch between gauge (sealed gauge) and absolute pressure measurement.

Only available with -S5 accuracy option.

Calibrated in Vertical Orientation, Orientation Effect = ± 0.03 kPa.

1000 kPaA Range

0 to 20% of Range: \pm (0.02% of Full Scale)

20% to 110% of Range: ±(0.1% of Reading)

-S2 Option: ± (0.02% of Full Scale) 15 to 25° C

± (0.05% of Full Scale) -10 to 15° C,

25 to 50° C, typical

-S5 Option: ± (0.05% of Full Scale) -10 to 50° C

Includes all effects of linearity, hysteresis, repeatability, temperature, and stability for one year.

Easily switch between gauge (sealed gauge) and absolute pressure measurement.

3000, 7000, 14 000, 20 000, 30 000, 70 000, and 100 000 kPaA Ranges

100 kPaA to 20% of Range: ±(0.02% of Full Scale)

20% to 110% of Range: \pm (0.1% of Reading)

-S2 Option: ± (0.02% of Full Scale) 15 to 25° C

± (0.05% of Full Scale) -10 to 15° C,

25 to 50° C, typical

-S5 Option: ± (0.05% of Full Scale) -10 to 50° C

Includes all effects of linearity, hysteresis, repeatability, temperature, and stability for one year.

All models indicate pressure from 0 kPaA to Full Scale, but are only specified from 100 kPaA to Full Scale.

Easily switch between gauge (sealed gauge) and absolute pressure

measurement.

OPERATING TEMPERATURE

Temperature Range: -10 to 50° C (14 to 122° F)

Non-condensing. No change in accuracy over operating temperature range.

DISPLAY

Screen: 5.5 digits

Single Line Display: 16.9 mm (0.67") high

Dual Line Display: Main Display: 13.9 mm (0.55")

Secondary Display: 5.3 mm (0.21")

Display Rate: 4 readings/second (standard)

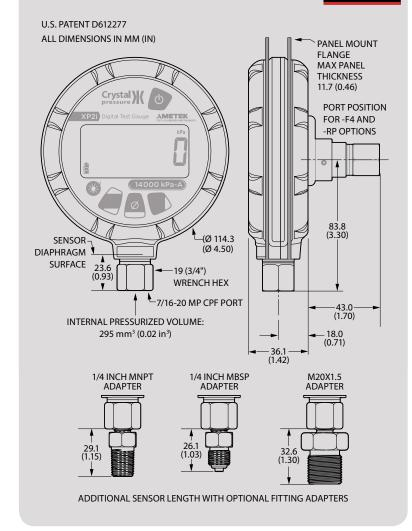
8 readings/second (PSV mode)

LCD readable in sunlight with bright backlight.

PSV mode is intended for Pressure Safety Valve testing, and requires software to enable. (ConfigXP is a free download

from ametekcalibration.com.)

XP2i Pressure Gauge kPaA



4890.O 1905 • XP2i kPaA

Page 1 of 5





POWER

The XP2i is Intrinsically Safe only if powered by one of the following battery types.

ATEX/IECEx:

Approved Battery Type	Ta=	Marking		
Rayovac Max Plus 815	-20 to 50°C	Ex ia IIC T4 Ga		
Energizer E91	-20 to 50 C	EX IA IIC 14 Ga		
Energizer EN91	-20 to 50° C	Ex ia IIC T3 Ga		
Duracell MN1500	-20 to 50 C			

CSA:

١:	Approved Battery Type	Ta=	Marking		
	Rayovac Max Plus 815	-20 to 45° C	Class I, Division 1, A, B, C, D T4		
	Energizer E91				
	Energizer EN91	-20 to 50° C	Class I, Division 1, A, B, C, D T3C		
	Rayovac Max Plus 815				

3 x AA: 1500 hours, typical

Ultra Low Power: > 1 year, typical**

Uses 3 alkaline AA (LR6) batteries. Use of backlight and/or RS232 reduces operating time.

Optional AC power supply available.

**20 minute recording interval or greater in LT5 mode.

For hazardous location product warnings, refer to the operation manual.

DATA/COMMUNICATION

Digital Interface: RS232, DB-9F

For hazardous location product warnings, refer to the operation manual.

DATALOGGING

Capacity: 32000 data points

Storage Type: Non-volatile flash memory

Minimum Interval: **1 second**Maximum Interval: **18 hours**

Min. Event Duration: 250 mS***

DataLoggerXP Firmware Update may be purchased at time of order, or an Upgrade Package may be purchased afterward.

Software available for download from our website. Compatible with 32 & 64 bit Windows 7, Vista, and XP (32 bit only). Produces csv files, or uses Excel template files (samples included) to

automatically format and graph data.

*** Logging Type - Average with Peaks.

XP2i Pressure Gauge kPaA

■CERTIFICATIONS



II 1G Ex ia IIC T4/T3 Ga FTZU 12 ATEX 0048X





Ex ia IIC T4/T3 Ga IECEx FTZU 12.0009X



Exia Intrinsically Safe and Non-incendive for Hazardous Locations: Class I, Division 1, Groups A, B, C and D, Temperature Code T4 or T3C. For hazardous location product warnings, refer to the operation manual.



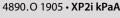
XP2i complies with the Electromagnetic Compatibility and the Pressure Equipment Directives.



XP2i complies with the Australian Radiocommunications (Electromagnetic Compatibility) Standard 2008.



XP2i is approved for use as a portable test instrument for Marine use and complies with Det Norsjke Veritas' Rules for Classification of Ships, High Speed & Light Craft and Offshore Standards.







ENCLOSURE

Weight: 562 g (19.8 oz)

Rating: IP66 and IP67

Housing: **Diecast aluminum**

Keypad and Labels: **UV Resistant Polyester**

 $Weight\ includes\ batteries.$

Submersible to 1 m for 30 minutes [IEC 60529].

Nickel plating over low copper, marine grade aluminum.

LCD protected from impact damage by 1.5 mm (0.06") thick

polycarbonate lens under polyester window.

Skydrol® compatible.

For hazardous location product warnings, refer to the

operation manual.

SENSOR

Wetted Materials: (WRENCH TIGHT) 316 stainless steel

(FINGER TIGHT) 316 stainless steel

and Viton® (internal o-ring)

Diaphragm Seal Fluid: Silicone Oil

Connection: Crystal CPF + Female

All welded, with a permanently filled diaphragm seal.

Metal to metal cone seal; O-ring can be removed if necessary.

Optional connection on back.

1/4" male NPT adapter included unless BSP, M20, or 100KKPAB is

specified.

1/4" medium pressure tube system compatible with HiP LM4 and LF4 Series, Autoclave Engr SF250CX Male

. d F------------

and Female Series.

U.S. Patent No. 8,794,677

STORAGE TEMPERATURE

Temperature Range: -40 to 75° C (-40 to 167° F)

Batteries should be removed if stored for more than one month.

SPECIAL FEATURES

The following requires the use of our free **ConfigXP** software

User Defined Unit: Allows the user to define and display any pressure units not included,

or to use the gauge to display force, level, or other pressure related parameters.

Reduce or increase displayed resolution.

PSV Mode: Intended for pressure safety valve / burst disk testing. 8 readings per second.

Captures point at which valve opens, as well as reseat pressure.

Averaging: Smooths unsteady readings (1 to 10 samples).

Remove: Unwanted pressure units from Units button.

Disable: **Peak pressure button.**

Limit or Disable: Zero button.

Password Protect: Changes to configuration or calibration factor(s).

Save: Configuration to a file.

Copy: Configuration can be copied to other gauges.

XP2i Pressure Gauge kPaA

STANDARD DELIVERY

- XP2i Gauge
- CD Manual
- ISO 17025 Accredited Calibration Certificate, NIST Traceable
- CPF Connection Fitting (ranges 10 000 psi and lower)

ACCESSORIES

Protective Boot P/N 3696

Magnetic Hanging Strap P/N 5203

AC Adapter Kit P/N 2984

USB B to RS232 DB9M Cable P/N 3313

Waterproof Carrying Case P/N 2888

COMPLEMENTARY PRODUCTS

Crystal Engineering offers a wide range of products that work with the XP2i:

- Fittings that connect without tools, safely and without leaks
- Lightweight, super flexible high pressure hoses
- Pneumatic hand pumps
- Hydraulic hand pumps
- Portable pressure comparators
- Software, for the quickest way to calibrate pressure transmitters and gauges

Autoclave Engineers Fluid Components is a division of Snap-tite, Inc.

HiP is High Pressure Equipment Company.

Viton is a registered trademark of DuPont Performance Elastomers.

4890.O 1905 • **XP2i kPaA**

Page 3 of 5



RANGE & RESOLUTION TABLE

Display Resolution

P/N	Range (kPaA)	Over- pressure	kPa	MPa	bar	mbar
110KPAB	110	6.5 x	0.01	0.00001	0.0001	0.1
1KKPAB	1000	2.0 x	0.01	0.00001	0.0001	0.1
3KKPAB	3000	2.0 x	0.1	0.0001	0.001	1
7KKPAB	7000	2.0 x	0.1	0.0001	0.001	
14KKPAB	14 000	2.0 x	1	0.001	0.01	
20KKPAB	20 000	1.5 x	1	0.001	0.01	
30KKPAB	30 000	1.5 x	1	0.001	0.01	
70KKPAB	70 000	1.5 x	1	0.001	0.01	
100KKPAB	100 000	1.3 x	1	0.001	0.01	-S5 is the only

S5 is the only accuracy level available.

CPF Adapter Fitting is not included.

ORDERING INFORMATION*

P/N	Model	Dual Display	Accuracy	Adapter Type	Connection Location	Data logging
	XP2I					
	Standard:	No (omit)	0.1% of reading (omit)	NPT(omit)	Bottom(omit)	No(omit)
Optional: YesDD		0.02% of FS S2	G 1/4 B BSP	BackRP	Yes DL	
			0.05% of FS S5	M20x1.5 M20	Panel MountF4	

SAMPLE PART NUMBERS

14KKPABXP2I14 000 kPa Absolute gauge, with a 1/4" NPT pressure fitting.

1KKPABXP2I-BSP-DL.......1000 kPa Absolute gauge, with a 1/4" BSP pressure fitting and Data-logging.

70KKPABXP2I-DD-GWX-W.......70 000 kPa Dual Display Absolute gauge with a System G pump system and a waterproof carrying case.

► Ordering a Pump System Only

Any pump system, carrying case, and connection fittings for an XP2i pressure gauge may be ordered separately from the gauge. Enter XP2I-NONE followed by the Pump System part number and the Carrying Case option code.

SAMPLE PART NUMBER

XP2I-NONE-BHX-W System B pump system with a waterproof carrying case.

Pump System*	Carrying Case~
No Pump (omit)	
System AAXX	Aluminum (omit)
System AAHX	WaterproofW
System BBXX	
System BBHX	
System CCXX	The Waterproof Case is an option for Systems A, B
System CCHX	and Conly.
System DDOX	The Waterproof Case is
System DDWX	the only option for System G and H.
System EEOX	d dilu ii.
System F FOV	
System FFWV	

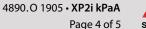
System G.... -GOX

System G.... -GWX
System H ... -HOX

AMETEK offers a variety of solutions for pressure generation and measurement. Our line of products for pressure generation includes everything from small pneumatic hand pumps to a precision, hydraulic pressure comparator capable of generating up to 15 000 psi/1000 bar/100 MPa.

All of our pumps may be ordered as part of a Pump System, complete with an XP2i and delivered in a sturdy carrying case with custom insert.

* Refer to the following page for a more detailed description of each pump system.





^{*} KPA versions available in USA direct from factory only.



PUMP SYSTEMS OVERVIEW

Pump	imp					Case Options			
System	Part Number	Pressure Range	Pneumatic	Hydraulic	Hand Pump	Bench Top	Included Pump	Aluminum	Waterproof (Pelican Case)
System A	AXX	0 to 30psi /2 bar	•		-		T-960-CPF	•	■
System A	AHX	0 to 580 psi /40 bar	•		•		T-970-CPF	•	•
System B	BXX	-25 inHg to 30 psi /-0.85 to 2 bar	•		-		T-965-CPF	-	 pr)
<u>Jystem b</u>	ВНХ	-27 inHg to 580 psi /-0.91 to 40 bar	-		-		T-975-CPF	• `	•
System C	CXX	0 to 3000 psi /200 bar		Oil)	•		T-620-CPF	-	■ or) ————————————————————————————————————
<u>system c</u>	CHX	0 to 5000 psi /350 bar		■ (Oil)	•		T-620H-CPF	•	•
System D	DOX	0 to 5000 psi /350 bar		■ (Oil)		•	P-018-CPF	•	
<u>system b</u>	DWX	0 to 5000 psi /350 bar		■ (Water)		-		-	
System E	EOX	0 to 10 000 psi /700 bar		■ (Oil)		•	P014-CPF	•	
System F	FOV	0 to 15 000 psi/1000 bar		■ (Oil)		-	T-1-CPF	•	
<u>system r</u>	FWV	0 to 15 000 psi/1000 bar		■ (Water)		-	A.	-	
System G	GOX	0 to 15 000 psi/1000 bar		■ (Oil)		-	GaugeCalHP		•
<u>Jystem d</u>	GWX	0 to 15 000 psi /1000 bar		■ (Water)		•			•
System H	НОХ	-27 inHg to 580 psi /-0.91 to 40 bar	•		-		T-975-CPF — (and) —		•
<u> Эузгені П</u>	ПОЛ	0 to 5000 psi /350 bar		■ (Oil)	•		T-620H-CPF		•

